FY 2023 – 2027 Tentative Five Year Program

May 20, 2022

Paul Patane, P.E. Multimodal Planning Division

2023-2027 Tentative Program Discussion

- Background
- Asset Conditions
- Tentative 5-Year Highway Delivery Program
- Tentative MAG Program
- Tentative PAG Program
- Tentative Airport Program
- Next Steps

Background

• STB Five Year Program must be fiscally constrained

• Approval Process and Schedule


ADD

- February 18, 2022 Tentative Five Year Program Approved by the STB
- May 20, 2022 Planned public hearing
- June 2, 2022 STB Study Session to discuss comments
- June 17, 2022 Projected approval of the Five Year Program
 - July 1, 2022 FY 2023 begins



\$23.5 Billion = Value of State Highway System Infrastructure ADOT









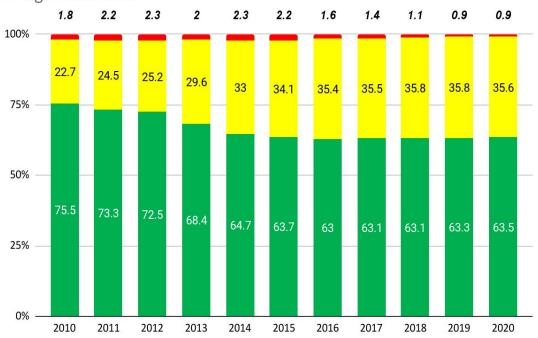
Without a commitment to preservation, the system would cost \$300 billion to replace.

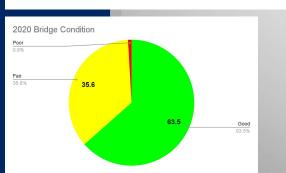
Bridge Ratings

Good: Primary structural components have no problems or only very minor deterioration.

- Fair: Primary structural components are sound but have some concrete deterioration or erosion around piers or abutments caused by flowing water (scour).
- Poor: Advanced concrete deterioration, scour or seriously affected primary structural components. A poor condition bridge is not unsafe. Unsafe bridges are closed.

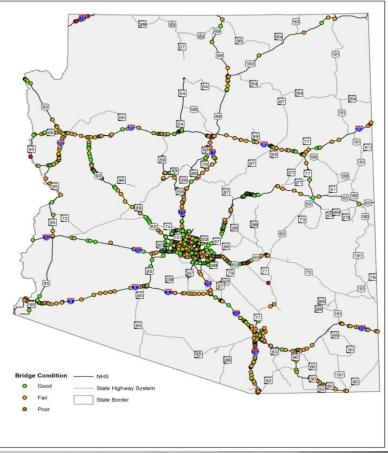
Bridge Conditions







63.5% Good



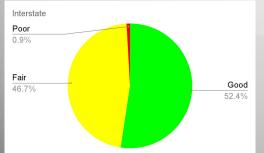
Pavement Ratings

- Good Smooth road surface, with little cracking and no ruts or potholes.
- Fair Moderate amounts of cracking that lead to increased roughness of the road surface. Shallow ruts in the wheel path.
- Poor Numerous cracks, rough road surface, ruts in the wheel path, potholes and disintegration of the road surface.

Pavement Condition: Interstate

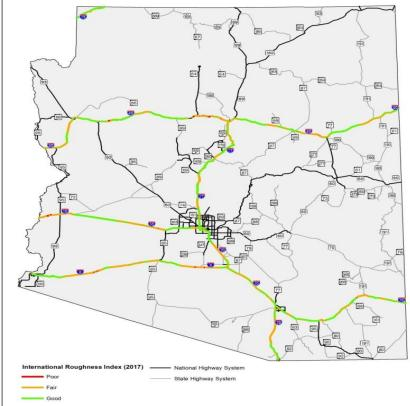
Interstate Pavement Ratings 0.0% 0 0% 0 0% 0 0% 0.2% 0.1% 0.0% 0.8% 0 9% 1.1% 0.9% 100% 26.6% 27.8% 30.6% 31.2% 36.1% 37.3% 39.0% 46.7% 75% 50.0% 49.7% 51.0% 50% 73.4% 72.2% 69.4% 68.8% 63.9% 62.6% 60.9% 52.49 25% 49.1% 49.4% 48.0% 0% 2011 2020 2010 2012 2013 2014 2015 2016 2017 2018 2019

2020 Pavement Condition Interstate





52% Good

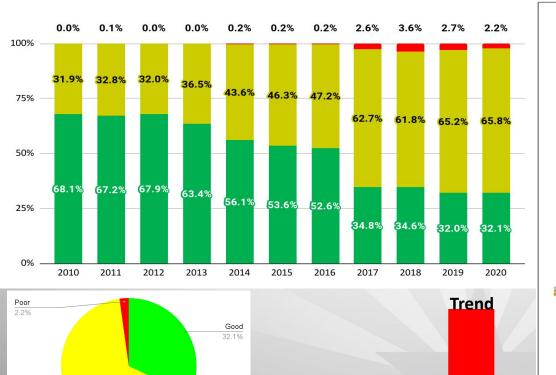


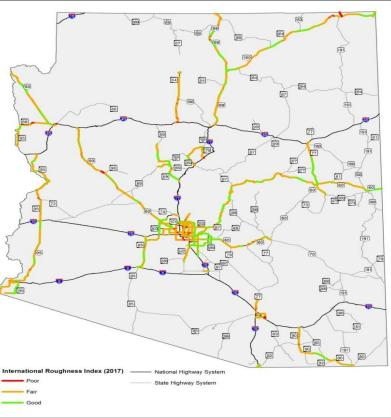
32% Good

Pavement Condition NHS

Fair

65.7%

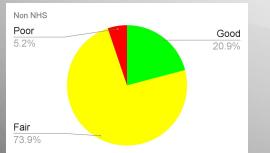


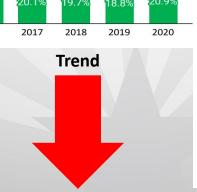


Pavement Condition: Non-NHS

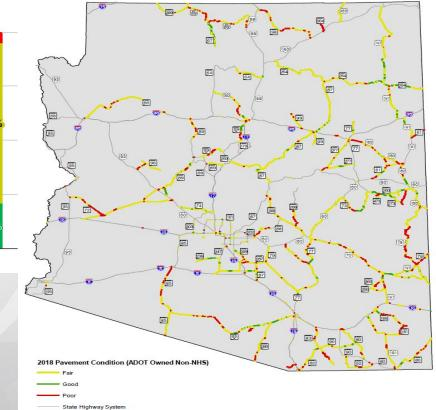
0.5% 0.5% 0.6% 0.8% 0.7% 0.7% 7.1% 7.0% 5.8% 5.2% 0.5% 100% 75% 55.2% 56.9% 56.8% 58.3% 62.8% 63.4% 64.7% 73.9% 75.4% 72.8% 73.3% 50% 25% 44.3% 42.7% 42.6% 41.2% 36.4% 35.9% 34.6% 20.1% 19.7% 20.9% 18.8% 0% 2010 2011 2012 2013 2014 2018 2019 2015 2016 2017 2020

2020 Pavement Condition





20.9% Good



ARIZONA DEPARTMENT OF TRANSPORTATION

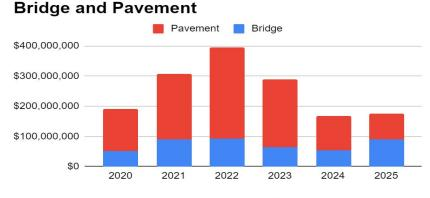
ADOT

Bridge and Pavement Preservation

ADOT

Maintaining Current Conditions

Combining Pavement and Bridge preservation costs to maintain current conditions (2019/2018), plus 15% for development and construction management costs, results in costs per year shown in the table below:



Preservation

Preservation	2020	2021	2022	2023	2024	2025
Bridge	\$51,622,910	\$89,643,000	\$91,701,000	\$63,750,000	\$53,000,000	\$90,000,000
Pavement	\$139,501,330	\$218,557,644	\$303,663,306	\$226,529,401	\$114,932,798	\$84,799,911
Sub-Total	\$191,124,240	\$308,200,644	\$395,364,306	\$290,279,401	\$167,932,798	\$174,799,911
Development @ 15%	\$28,668,636	\$46,230,097	\$59,304,646	\$43,541,910	\$25,189,920	\$26,219,987
Total	\$219,792,876	\$354,430,741	\$454,668,952	\$333,821,311	\$193,122,718	\$201,019,898

Bringing all system roadways into good condition would cost \$4.2 Billion

(Construction cost only, using 2020 unit costs)

What Moves You, Arizona 2040

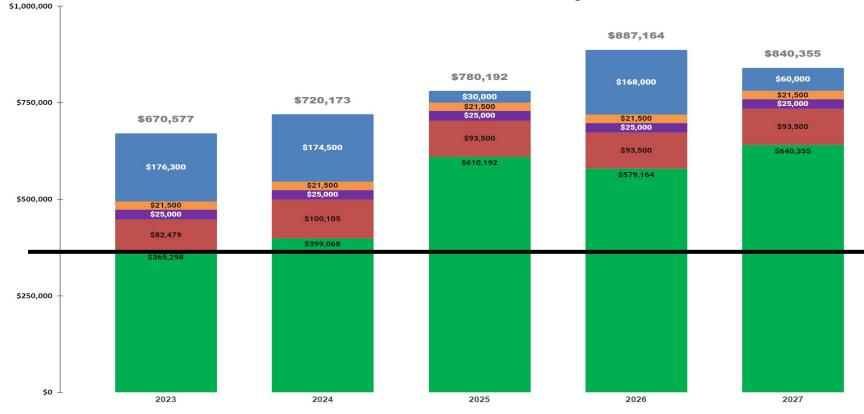


Categories of Highway Need/Investment

- Preservation: Investment to keep pavement smooth and maintain bridges.
- Modernization: Non-capacity investment that improves safety and operations (e.g. adding shoulders or smart technologies).
- Expansion: Investment that adds capacity to the highway system (e.g. new roads, added lanes or new interchanges).



Previous Estimated Preservation Target = \$320 M



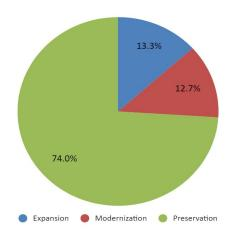
2023-2027 Tentative Facilities ADOT **Construction Program*** 2022-2026 Facilities **Construction Program** 43.0% 42.8% 49.8% 11.8% Preservation Modernization Expansio 7.4% RIZONA DEPARTMENT OF TRANSPORTATION *Includes MAG & PAG Funding

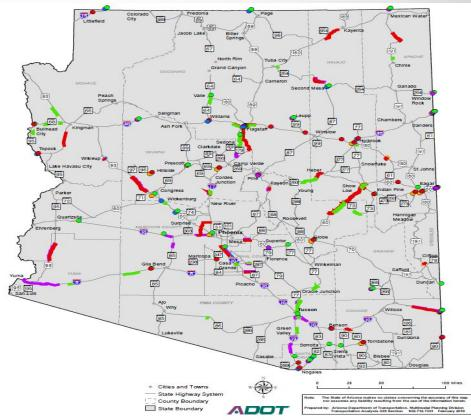
Greater Arizona

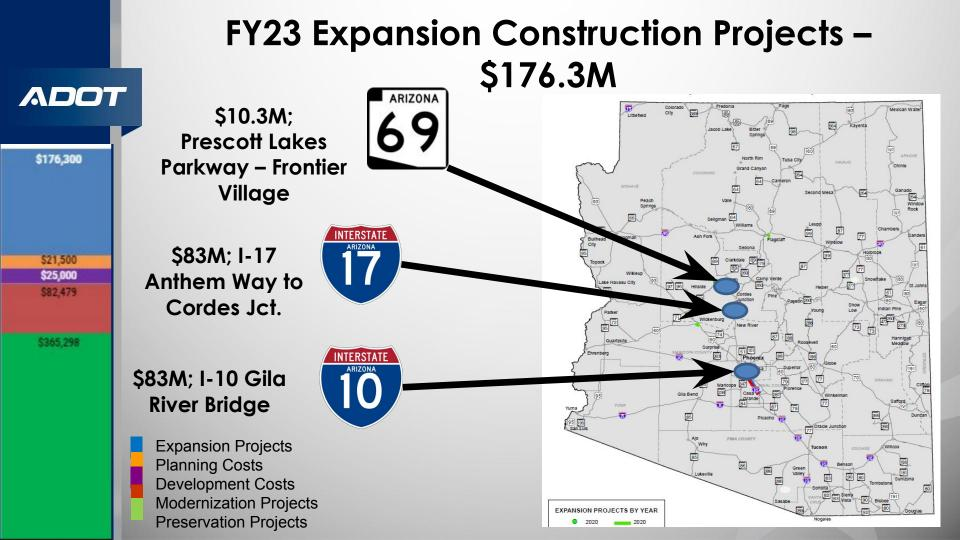
(excludes Maricopa and Pima Counties)

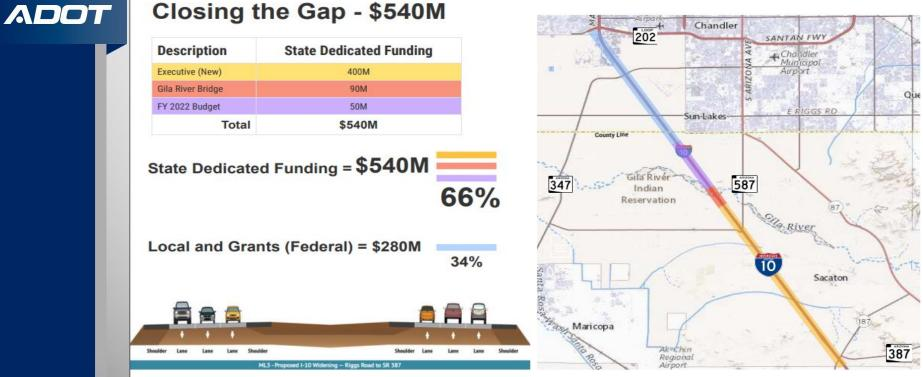
Tentative 5-Year Highway Delivery Program (FY23-FY27)

GA Only

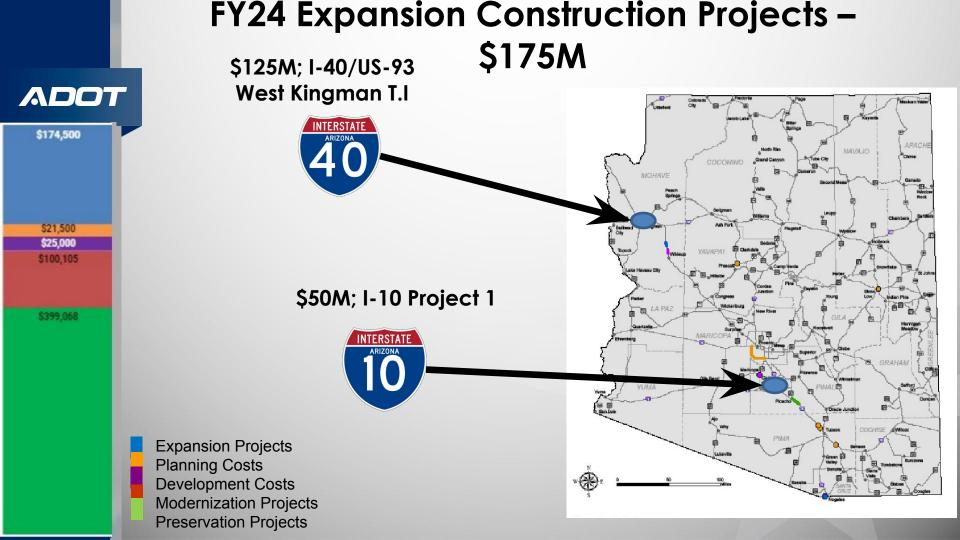




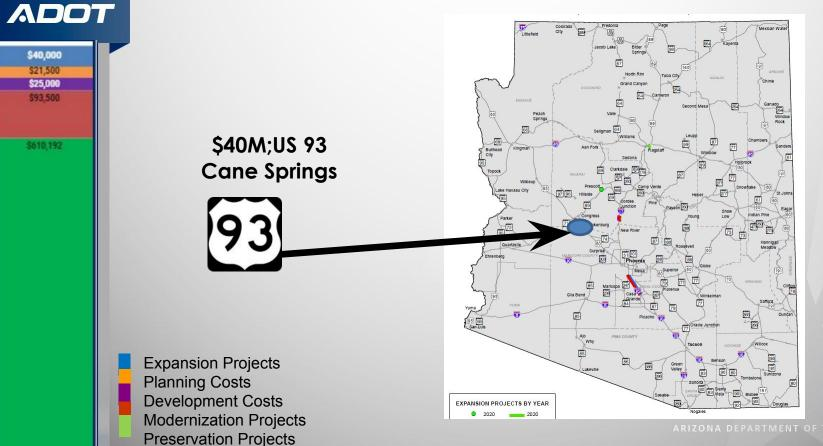




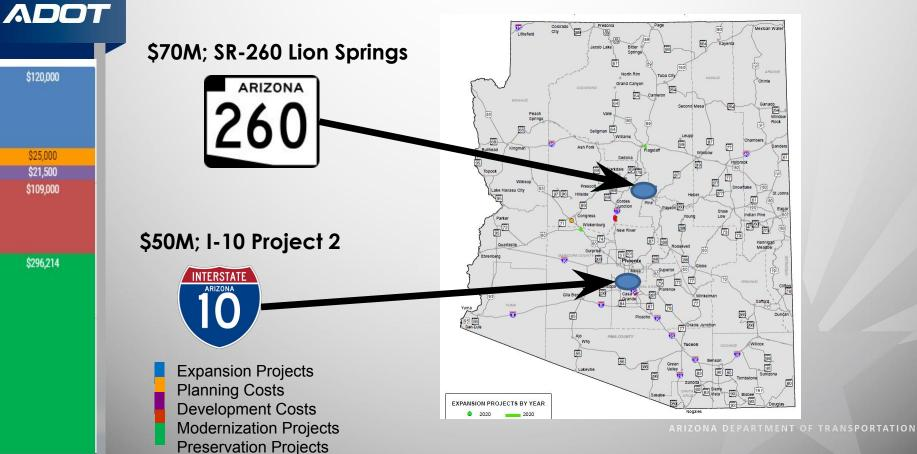
Closing the Gap - \$540M



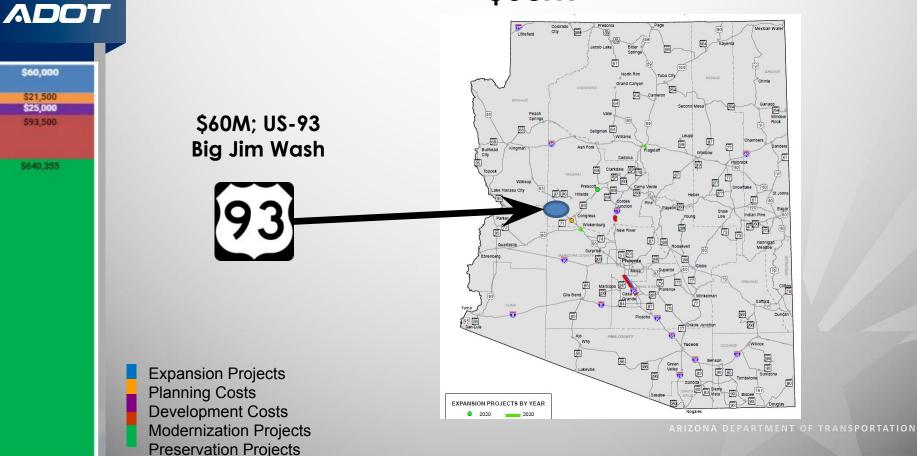
FY 2025 Expansion Construction Projects -\$40M



FY 2026 Expansion Construction Projects -\$120M

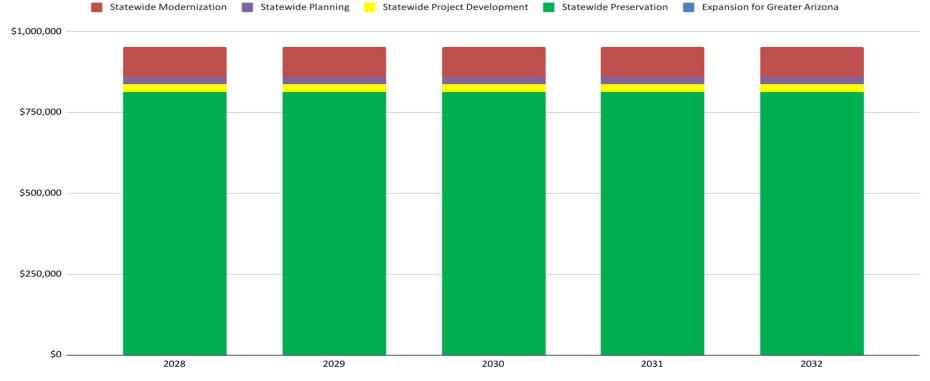


FY 2027 Expansion Construction Projects -\$60M

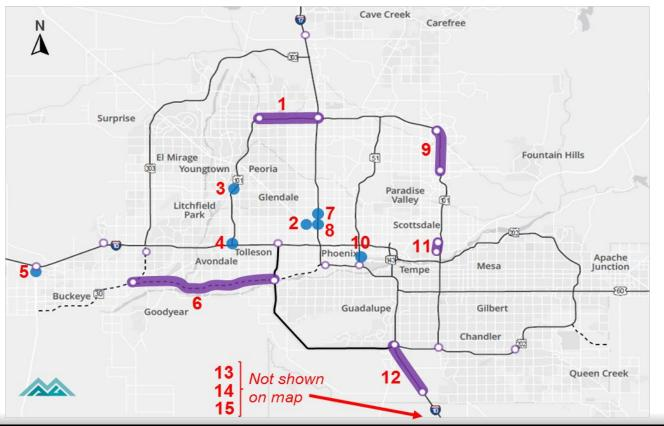








MAG Regional Freeway Program (FY23- FY25)*

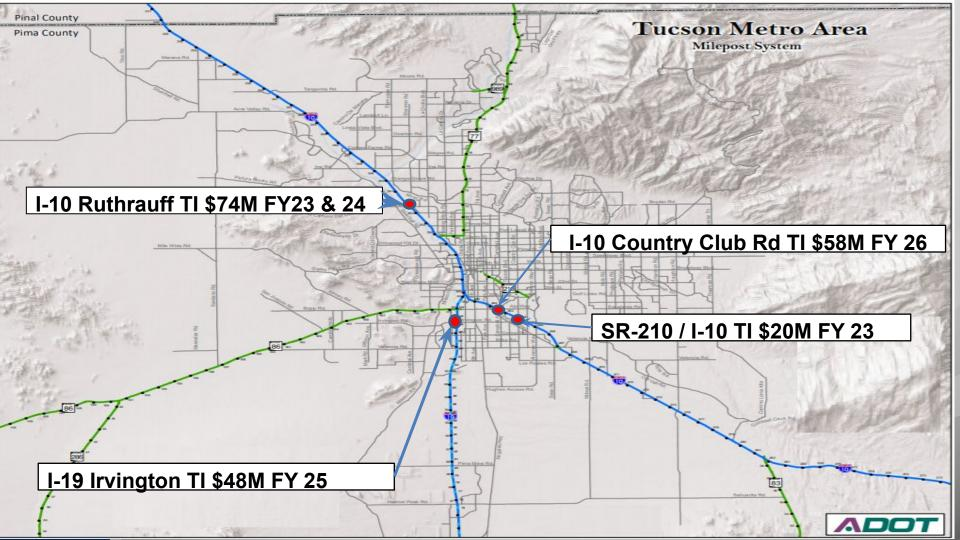


Item	Location	Work Years	Total Programmed (\$ Mil)
1	101 (Agua Fria): 75th Ave - I-	FY 2024	135.1
2	60 (Grand Ave): 35th Ave/Indian School Rd Intersection	FY 2023-25	184.7
3	101 (Agua Fria): Northern Ave Tl	FY 2025	10.0
4	101 (Agua Fria): I-10 System Interchange Improvements	FY 2023-25	221.0
5	85: Warner Street Bridge	FY 2023	5.3
6	30 (Tres Rios): SR303L - SR202L South Mountain,	FY 2023-25	221.9
7	17: Camelback Rd TI	FY 2023-25	98.5
8	17: Indian School Road TI	FY 2023	48.4
9	101 (Pima): Princess Dr - Shea Blvd	FY 2023	123.0
10	10 (Maricopa): Sky Harbor West Airport Access	FY 2023-25	100.0
11	101 (Pima): Pima Rd Extension (JPA)	FY 2024-25	3.9
12	10 (Maricopa): SR202L Santan · Riggs Rd	FY 2025	279.6
13	10 (Maricopa): Riggs Rd - Gila River	FY 2023	16.8
14	10 (Maricopa): Gila River Indian Community Access Improvements	FY 2023	15.0
15	10 (Maricopa): Gila River Bridge	FY 2023	83.0

ADOT

*As approved by MAG Regional Council on 12/1/21; further updates are expected to be approved in June 2022





2023-2027 Five-Year Transportation Facilities Construction Program

5-5-5-1-

TENTATIVE

Airport Capital Improvement Program

Mesa Gateway Airport of the Year

Airport Capital Improvement Program (ACIP)

Five-Year Development Program – Fiscal Year 2023

Program	Amount
Federal/State/Local match (FSL)	\$8,000,000
State/Local (SL)	\$10,000,000
Airport Pavement Preservation (APMS)	\$8,000,000
Airport Development Loans	\$0
Grand Canyon Airport	\$4,000,000
State Planning Services	\$1,000,000
Total Airport Capital Improvement Program	\$31,000,000

Public Comments on Tentative Program through May 16

(Comment period is March 18 through June 2)

ADOT

Public involvement efforts by ADOT Community Relations:

- Two news releases (March and May) issued to statewide media
- Three GovDelivery notices (March, April and May) to subscribers
- ADOT blog post published on March 31
- Social media promotion on Facebook and Twitter
- ADOT website banner
- Media articles written from the ADOT news releases

• ADOT has received comments through the following:

- 196 SurveyMonkey respondents
- 63 people who emailed their comments
- One phone comment and one letter received by mail

• Major themes of comments include:

- Widen/ improve safety on US 60/Grand Avenue Loop 303/163rd Ave
- Widen I-10 between Phoenix and Casa Grande
- Repair State Route 88 (Apache Trail)
- Widen/improve safety on SR 347 in City of Maricopa area



Next Steps

- May 20 Public Hearing
- June 2, 2022 STB Study Session to discuss comments
- June 17, 2022 Projected approval of the 2023-2027 Five Year Program

