

Arizona State Transportation Board Financial Report

Presentation by: Kristine Ward, CFO May 19, 2023



Revenue Report:

Highway User Revenue Fund (HURF)



GAS TAX

Apr: 0.1%, moderate growth

FY 2023: -1.5%, moderate decline

DIESEL TAX

Apr: -3.8%, moderate decline

FY 2023: 0.9%, moderate growth

VLT

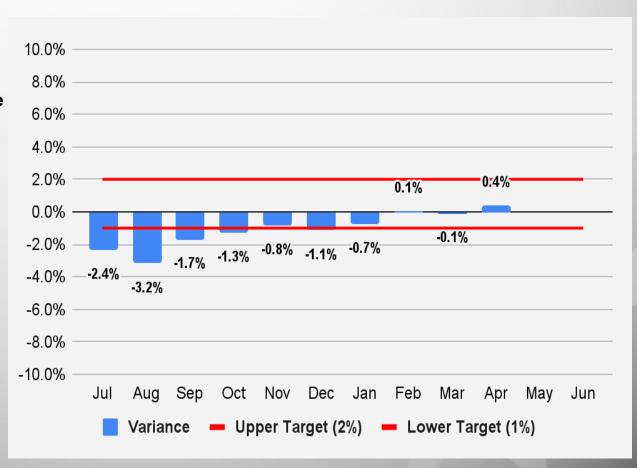
Apr: 12.8%, strong growth

FY 2023: 3.1%, moderate growth

REGISTRATION

Apr: 11.6%, moderate growth

FY 2023: 3.3%, moderate growth





Highway User Revenue Fund (HURF):

Revenue Forecast vs. Actual

	April				
Revenue Category	FY 2022 Actual	FY 2023 Actual	FY 2022- FY 2023 % Chg	FY 2023 Forecast	FY 2023 % Diff from Forecast
Gas Tax	\$46,259	\$46,282	0.1%	\$46,490	-0.4%
Use Fuel	26,443	25,428	-3.8%	26,580	-4.3%
Vehicle License Tax	48,614	54,838	12.8%	49,100	11.7%
Smart & Safe AZ	0	0	0.0%	0	0.0%
Motor Carrier	6,113	7,024	14.9%	6,330	11.0%
Registration	25,452	28,396	11.6%	26,590	6.8%
Other	4,278	5,157	20.6%	4,710	9.5%
Total	\$157,159	\$167,126	6.3%	\$159,800	4.6%



Revenue Report:

Regional Area Road Fund (RARF)



RETAIL SALES

Mar: 1.7%, moderate growth

FY 2023: 6.7%, moderate growth

CONTRACTING

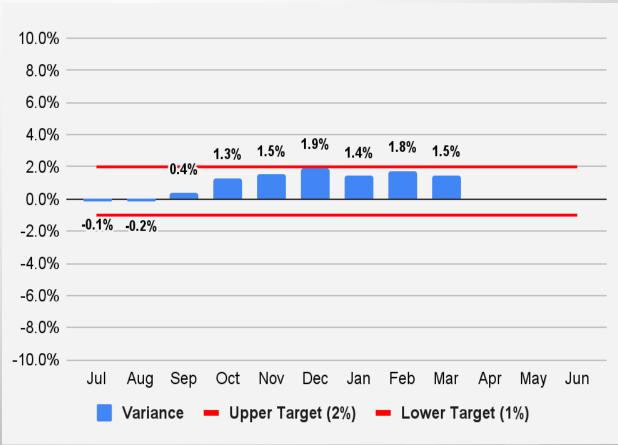
Mar: 15.6%, moderate growth

FY 2023: 28.8%, strong growth

RESTAURANT & BAR

Mar: 14.5%, strong growth

FY 2023: 11.8%, strong growth





Regional Area Road Fund (RARF):


Revenue Forecast vs. Actual

	March				
Revenue Category	FY 2022 Actual	FY 2023 Actual	FY 2022- FY 2023 % Chg	FY 2023 Forecast	FY 2023 % Diff from Forecast
Retail Sales	\$30,393	\$30,901	1.7%	\$32,470	-4.8%
Contracting	6,262	7,241	15.6%	7,200	0.6%
Utilities	2,192	2,642	20.6%	2,300	14.9%
Restaurant & Bar	6,001	6,872	14.5%	6,600	4.1%
Rental of Real Property	5,413	6,381	17.9%	6,160	3.6%
Rental of Personal Property	1,840	2,190	19.1%	1,970	11.2%
Other	1,500	1,639	9.3%	1,530	7.1%
Total	\$53,599	\$57,867	8.0%	\$58,230	-0.6%



Additional Updates

Federal Aid Program





- Debt Financing Program
 - HURF Capacity
 - RARF Capacity









ADOT Operating Budget	
FY 2024 Operating Budget	\$ 579.5
FY 2023 Operating Budget	\$ 599.4
	\$ (19.9)
Technical Changes	\$ (80.7)
Base Operating Adjustments	\$ 3.1
ADOT & State Fleet Adjustments	\$ 42.5
Targeted Compensation Adjustments	\$ 6.8
Restoration of Interstate Passenger Rail	\$ 0.3
Statewide Litter Hotspots	\$ 3.1
Customer Service & Other Non-Highway System Issues	\$ 5.0
	\$ (19.9)

FY 2023 Operating Budget Supplemental

Maintenance: Pavement Repair \$ 15.2



ADOT Capital Budget	
Building Renewal	\$ 22.4
Facility Renovation & Improvements	\$ 10.1
Electric Vehicle Charging and Advanced Fuel Infrastructure: Public Use	\$ 2.5
Electric Vehicle Charging and Advanced Fuel Infrastructure: State and ADOT Fleet	\$ 5.0
Restoration of Interstate Passenger Rail Service to Phoenix	\$ 3.5
SMART Fund Deposit	\$ 12.5
Statewide Water Conservation	\$ 2.5
	\$ 58.5