

Item 9 – State Engineer's Report December 15, 2023 Summary of Active and Finalized Projects

■ 99 projects under construction \$2.1 B

2 projects finalized in November \$10.7 M

Fiscal Year to date: 25 projects finalized

Item 10 – New Construction Contracts



Item	Highway	Low bid	State Estimate	Difference	Percent
3c	US 60X	\$38,549,000.00	\$36,320,547.00	\$2,228,453.00	6.1%
3d	SR 87	\$3,995,708.40	\$4,187,857.00	(\$192,148.60)	-4.6%
3e	SR 90	\$27,742,906.40	\$29,996,503.75	(\$2,253,597.35)	-7.5%
10	SR 85	\$6,097,000.00	\$9,234,898.80	(\$3,137,898.80)	-34.0%
TOTAL THIS MONTH		\$76,384,614.80	\$79,739,806.55	(\$3,355,191.75)	-4.2%
TOTAL FY TO DATE		\$314,825,469.54	\$342,674,997.22	(\$27,849,527.68)	-8.1%

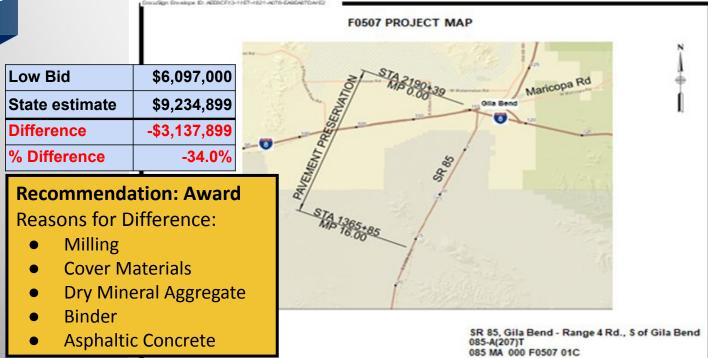
Monthly Totals for Construction Contracts



Month	No. of Projects Bid	Recommended for Award	Low bid	State Estimate	Difference	Percent
Jul-23	7	5	\$19,011,444.40	\$18,393,750.32	\$617,694.08	3.4%
Aug-23	10	8	\$15,076,259.00	\$16,327,669.15	(\$1,251,410.15)	-7.7%
Sep-23	6	5	\$21,729,234.61	\$27,909,439.00	(\$6,180,204.39)	-22.1%
Oct-23	8	6	\$182,623,916.73	\$200,304,332.20	(\$17,680,415.47)	-8.8%
Nov-23	4	4	\$76,384,614.80	\$79,739,806.55	(\$3,355,191.75)	-4.2%
Dec-23					\$0.00	
Jan-24					\$0.00	
Feb-24					\$0.00	
Mar-24					\$0.00	
Apr-24					\$0.00	
May-24						
Jun-24						
Fiscal YTD Total	35	28	\$314,825,469.54	\$342,674,997.22	(\$27,849,527.68)	-8.1%

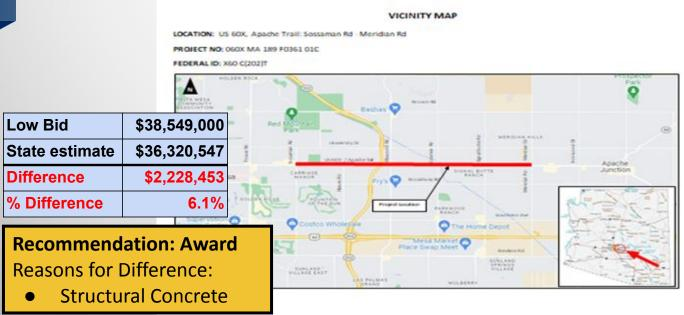
PAVEMENT PRESERVATION SR 85: GILA BEND TO RANGE 4 RD





CORRIDOR IMPROVEMENTS US 60X: SOSSAMAN ROAD TO MERIDIAN DRIVE





BRIDGE REHABILITATION SR 87 : COYOTE WASH BRIDGE

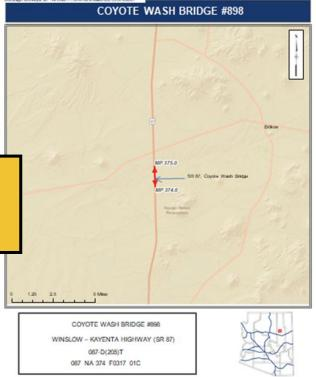


Low Bid	\$3,995,708		
State estimate	\$4,187,857		
Difference	-\$192,149		
% Difference	-4.6%		

Recommendation: Award

Reasons for Difference:

Bridge Concrete Barrier





PAVEMENT REHABILITATION SR 90: CAMPUS DR - MOSON RD & BORDER PATROL STATION - CAMPUS DR



